
PRINT IN PLAY!



PRINT N' PLAY!

In this packet:

Pages 10-18 Bingo boards Sets 1-3: "He is + verbing" Sets #4-7: "She is + verbing"

Set *8: "They are + verbing".

Page 19-20 Bingo calling cards

Page 20 Game markers (to be used with Game Board)
Page 2l Sorting mat-sort pronouns into he/she/they

Page 22-24 Cards to be used with sorting mat

Page 25-26 Describe and color the scene

Page 27 Generic Game board

Suggested uses:

Game cards: Make two copies of the game cards. Laminate and cut out. Use for playing "go

fish" or a memory game.

Bingo boards: Print and laminate. Play in the traditional manner. This can be played until

someone gets three in a row. The game can be continued as blackout, where all

of the spaces are covered, which allows for more practice.

Sorting mat: Print and laminate the sorting mat and three pages of cards. Cut apart the

cards. Have the students identify the card as "he" "she" or "they." Can they

think of a sentence using each pronoun?


Game board: Use the game cards with the game board. Say the sentence or make up a


sentence about each card before using the spinner or dice to make a move. I tell them they must earn their turn! OR they can simply describe each picture

they land on.


Homework: Send the game cards home for more practice. This is an affordable way to


get some carryover going at home.

















Bingo Boards set #1-cut Apart Here Se+ #1 Se+ #1 **BINGO BINGO** FREE FREE GOLdCOUN+rySLP@ GOLdCOUN+ryslp@

GOLdCOUN+ryslp@

GOLdCOUN+rySLP@

Bingo Boards Set #3-Cut Apart Here Se+ #3 **Se+ #3 BINGO BINGO FREE** FREE GOLdCOUN+rySLP@ GOLdCOUN+rySLP@

Bingo Boards Combo Set-Cut Apart Here combo set compo set **BINGO BINGO** FREE **FREE**

GOLdCOUN+ryslp@

GOLdCOUN+rySLP@

Bingo Boards set #4-cut Apart Here Se+ #4 **BINGO BINGO** FREE **FREE**

GOLdCOUN+ryslp@

GOLdCOUN+rySLP@

Bingo Boards Set #5-Cut Apart Here Se+ #5 Se+ #5 **BINGO BINGO** FREE **FREE** GOLdCoun+ryslp@ GOLdCOUN+ryslp@

Bingo Boards set #6-cut Apart Here Se+ #6 **Se+ #6 BINGO BINGO** FREE FREE

GOLdCOUN+rySLP@

GOLdCoun+ryslp@

Bingo Boards Set #7-Cut Apart Here Se+ #7 Se+ #7 **BINGO BINGO** FREE FREE

GOLdCoun+ryslp@

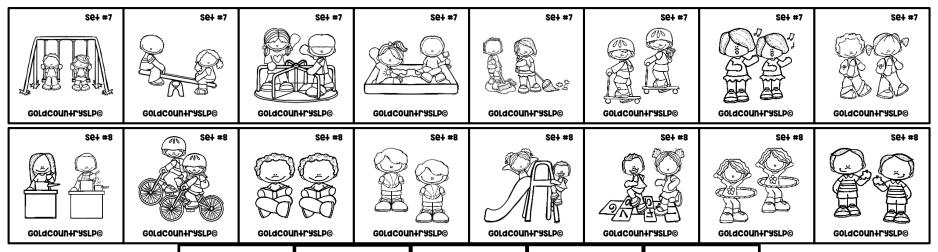
GOLdCOUN+rySLP@

GOLdCoun+ryslp@


GOLdCoun+ryslp@

pingo calling carde

Bi	Bingo Calling Cards								
ſ	Se+ #1	Se+ #1	Se+ #1	Se+ #1	Se+ #4	Se+ #4	Se+ #4	Se+ #4	
	GOLdCOUN+TYSLP®	GOLdCountrySLP®	Gordconutrasrbo	GOLdCOUN+TYSLP®	GOLGCOUNTTYSLP®	GOLGCOUN+LASTbe	GOLdCountrysLpo	GOLdCOUN+TYSLP®	
ı	Se+ #	Se+ #1	Se+ #1	Se+ #1	Se+ #4	Se+ #4	Se+ #4	Se+ #4	
	GOLdCOUN+TYSLP®	GOTGCORUHLASTE	GOLGCONN-LAST-bo	GOLdCOUNTYSLP®	GOLGCOUNTLASTE	GOTGCORN-LAST'D®	GOLdCOUNHTYSLP®	GOIGCONN-LAST-be	
ŀ				\$e+ #2					
	Se4 #2	Sel #2 Goldcountryslpe	Se+ #2	GOLGCOUNTART	SQ1 #5	Set #5	Set #5	Set #5	
ı	Se+ #2	Se+ #2	Se+ 21	Se+ #2	Se+ #5	Se+ #5	Se+ #5	Se+ #5	
	GOLdCOUNHTYSLP®	GOLdCOUN+TYSLP®	GOLGCOUNHTYSLP®	GOLdCOUNHTYSLP®	GOLdCOUNHTYSLP®	GOLdCOUN+TYSLP®	GOLGCOUNHLASTE	GOLdCOUN+TYSLP®	
- 1	Se+ #3	Se+ #3	Se+ #3	Se+ #3	Se+ #6	Se+ #6	Se+ #6	Se+ #6	
	GOLdCOUN+TYSLP®	GOLdCOUN+TYSLP®	GOLdCOUN+TYSLP®	GOLdCOUNTRASTE	GOLdCOUN+TYSLP®	GOLdCOUN+LASTbo	GOLdCOUNTLASTD®	cordconuttaerbe	
Ī	Se+ #3	Se+ #3	Se+ #3	Se+ #3	Se+ #6	Se+ #6	Se+ #6	Se+ #6	
	GOLACOUN+TYSLP®	GOLdCOUN+TYSLP®	GOTGCORUHLARTD®	GOLdCOUNTYSLP®	Hi! Goldcoun+ryslpe	GOLdCOUN+TYSLP®	GOLdCOUN+TYSLP®	GOLdCOUN+rySLP®	

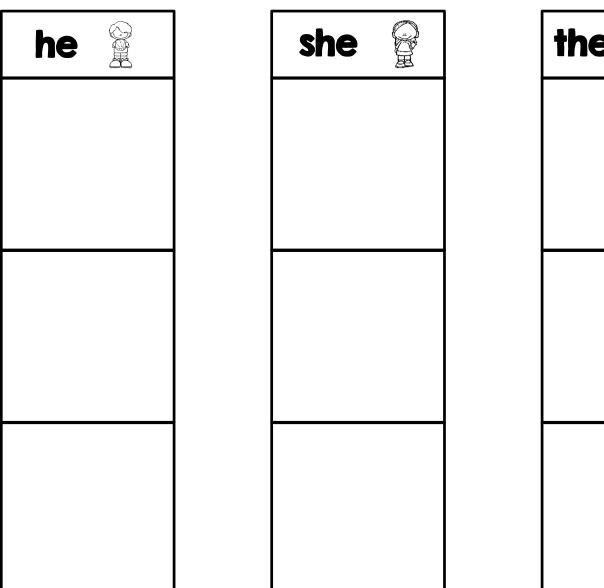



Bingo Calling Cards
game markers




Game Pieces: Cut around the dotted lines. Fold under where indicated and glue. OR put a binder clip over the tabbed ends


Pronoun Sort









GOLdCOUN+TYSLP®



GOLdCOUN+TYSLP®




Describe and color the scene




Here are some kids having fun in the yard. Do you see someone helping a plant to grow? What is she doing to the plant? Why? Why do you think the boy is digging in the dirt? How may kids do you see on the swing set? What do you like to play with in your back yard or at the park?

GOLdCOUN+TYSLP@

Describe and color the scene




The kitchen is a busy place! Who is cooking dinner here? Who cooks dinner for you? The baby is having something to eat. Why does someone have to feed him? Can you tell who is helping with chores? What are they doing? What do you do to help at home?





Busy, Busy Kids

GOLdCOUN+TYSLP®











END

PRINT IN PLAY!

Thank you for your purchase!

Follow GoldCountrySLP© - Click below!









Copyright Information/Terms of Use

Tracy Morlan, GoldCountrySLP 2017@. All rights reserved. This document was created by Tracy Morlan (GoldCountrySLP). Your purchase of this product is for <u>one</u> (personal) use only. Copying or sharing with other co-workers, school systems or posting on any website or blog violates copyright law (DMCA). Additional licenses to share with others are available at reduced price. You do not have the right to post this file on your blog, website, district website at any time. Thank you for understanding.







