
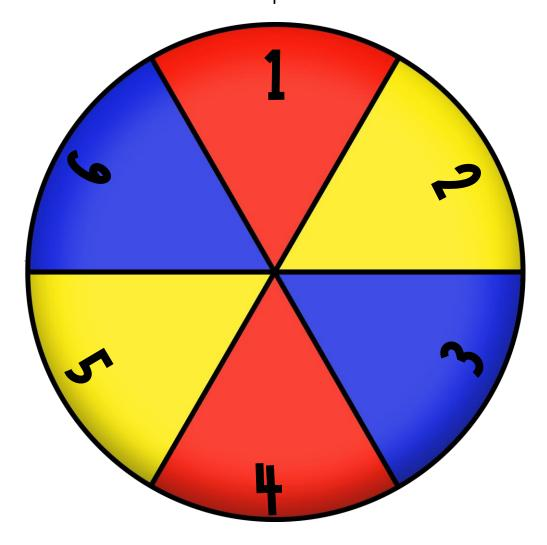
SPEECH Sides&LADDERS




HOW TO PLAY:

Each player places their game piece on the 'START' space. Players take turns rolling a die or spinning a spinner (one included on this page if needed) to move their game piece in numerical order toward the 'FINISH' space. If a player lands at the bottom of a ladder, he/she climbs the ladder to the top. If a player lands at the top of a slide, he/she slides down. Whichever space a player lands on at the end of their turn, he/she uses the picture in the space to practice their target sound at the word, phrase, or sentence level. Whoever reaches the 'FINISH' space first is the winner!



vocalic /r/



about me



Hi there! My name is Stacy Crouse, and I am an ASHA Certified Speech-Language Pathologist and Certified Auditory-

Verbal Therapist. I live in Iowa and work as a speech teletherapist, providing school-based services to children in other states. I am married and have 2 children. In addition to creating resources, I love to spend time with my kids and DIY anything!



terms of use

Copyright ©Stacy Crouse (2019) Thank you so much for your purchase. Purchase of this resource entitles you to use it for **your** professional use only. This resource may **not** be shared with colleagues (in paper or digital form) without the purchase of additional licenses. It also cannot be copied, resold, presented as your own, emailed, or shared in a common digital file/library. Thanks so much for your cooperation.



earn credits

Remember to leave feedback on your purchases to **earn credits** towards future TpT purchases. Please e-mail me if you have any questions- stacycrouse.slp@gmail.com